



Dear Parent,

and how to make a call to Triple Zero to get help from the emergency services. We will also be playing games and doing other activities to help the children build and apply their knowledge, so that they can take action requesting help in emergencies. We will be having lots of discussions about different kinds of emergencies Over the next few weeks, our class will be learning about 'Triple Zero' - the national phone number for confidently if they are ever faced with an emergency situation.

emergency number is an important life skill that all children should learn. We hope that by teaching the children about emergencies and the procedures for calling Triple Zero they too will be a 'Triple Zero Hero' should the have played a pivotal role in saving lives and property by calling the emergency number and providing the information needed to obtain assistance from the emergency services. Knowing when and how to call the There are many examples, from both Australia and overseas, where children as young as four years old need ever arise.

Force, Telstra Triple Zero, The Australian Communications and Media Authority, and the Emergency Services online games. These games were developed through a partnership between Fire & Rescue NSW, NSW Police Telecommunications Authority of Victoria. They have also been endorsed by each of the National and State The learning programme that we will undertake in class is based around the 'Triple Zero Kids' Challenge' emergency service agencies. So, you can be confident that the information these games contain is both accurate and precise.

The children will be playing the games in class. However, if you have internet access at home, we encourage you to go online and play them with your child to help enhance their learning. You might even learn some valuable live-saving information in the process! You can find the games at kids.triplezero.gov.au

can complete as a family. These will include practising Triple Zero calls and making a house-fire escape plan. We encourage you to engage in these activities with your child because they are designed to consolidate your As part of the learning programme, your child will bring home some simple homework activities that you You can also download the full learning programme from the 'Parents & Teachers Guide' section. child's learning and help increase the safety of your household. We hope that you and your child enjoy this very important learning programme. Should you have any questions relating to the learning programme or Triple Zero more generally, please don't hesitate to contact me or email the Triple Zero Kids' Challenge team at triplezero@fire.nsw.gov.au. You can also download the full learning programme from the 'Parents & Teachers Guide' section of kids.triplezero.gov.au.

Best wishes,

# **EMERGENCY BINGO CARDS**







## WHAT IS AN EMERGENCY?

•

## **EMERGENCY BINGO CARDS**





## WHAT IS AN EMERGENCY?

# **Emergency Bingo Game Board**



Stick your Bingo Card Here! Stick your Bingo Card Here! Stick your Bingo Card Here!

Stick your Bingo Card Here! Stick your Bingo Card Here! Stick your Bingo Card Here!



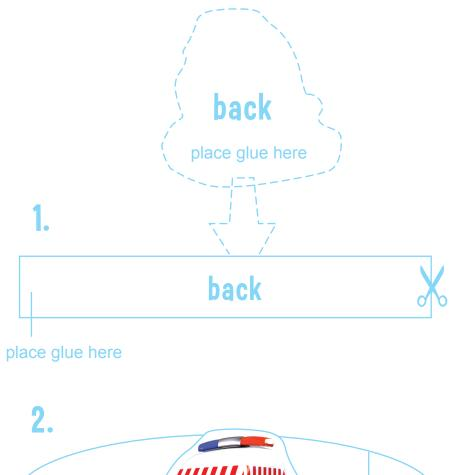
WHAT IS AN EMERGENCY?

# **TRIPLE ZERO HATS**



# **TRIPLE ZERO HATS**







# POLICE, FIRE, AMBULANCE WORKSHEET

## Join the correct emergency service to the emergency.


















POLICE, FIRE, AMBULANCE

# ZERO ZERO ZERO COLOURING-IN WORKSHEET

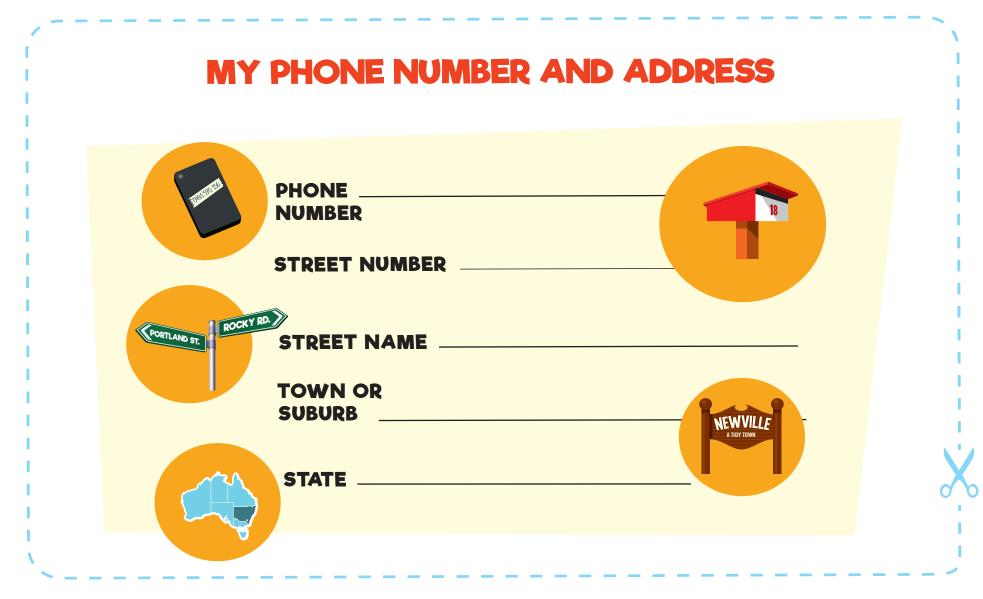


www.triplezero.gov.au

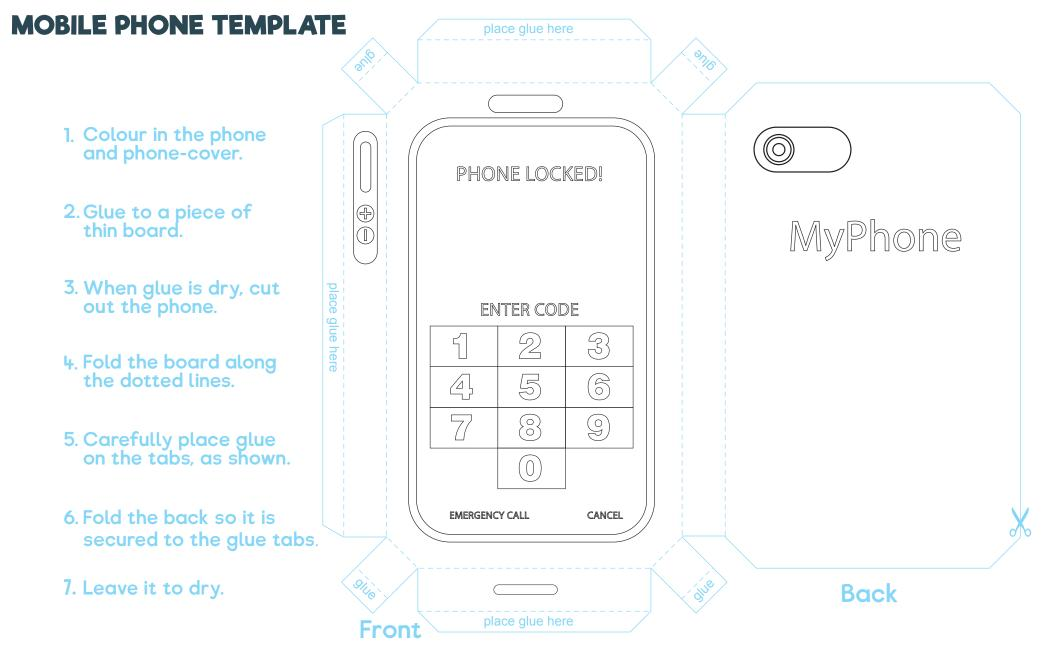




# **MY PHONE NUMBER AND ADDRESS WORKSHEET**









CALLING TRIPLE ZERO TO REPORT A BIG ACCIDENT OR MEDICAL EMERGENCY

# FIRE-SAFETY STOCKTAKE FORM

CLASS	FIRE ALARM	FIRE EXTINGUISHER	FIRE BLANKET
			F.L.Arter



# HOUSE FIRE ESCAPE PLAN TEMPLATE

OUR HOUSE FIRE ESCAPE PLAN
1. Draw the floor plan of your house.
2. Draw the two best ways out of your house Cut out and place on the fridge at home!
3. Where is the best meeting place (for example, your letter box)?
4. Practise this escape plan with your family!
5. Keep the plan handy to remind everyone of the safe exits in case of fire.
The following members of our family have practised this house fire escape plan.
Name Signature
· · · · _
· · · · · · · · · · · · · · · · · · ·



# SUSPICIOUS PERSON WORKSHEET


## **COLOUR-IN THE SUSPICIOUS PERSON AND DECORATE HIS VAN!**





**CALLING TRIPLE ZERO TO REPORT A SUSPICIOUS PERSON** 





# **HIGH-RISK HOUSE**

# **GOOD / BAD THINGS WORKSHEET**

LOCATION	GOOD THINGS	BAD THINGS
Classroom	Sprinklers on roof	Leaves in gutters



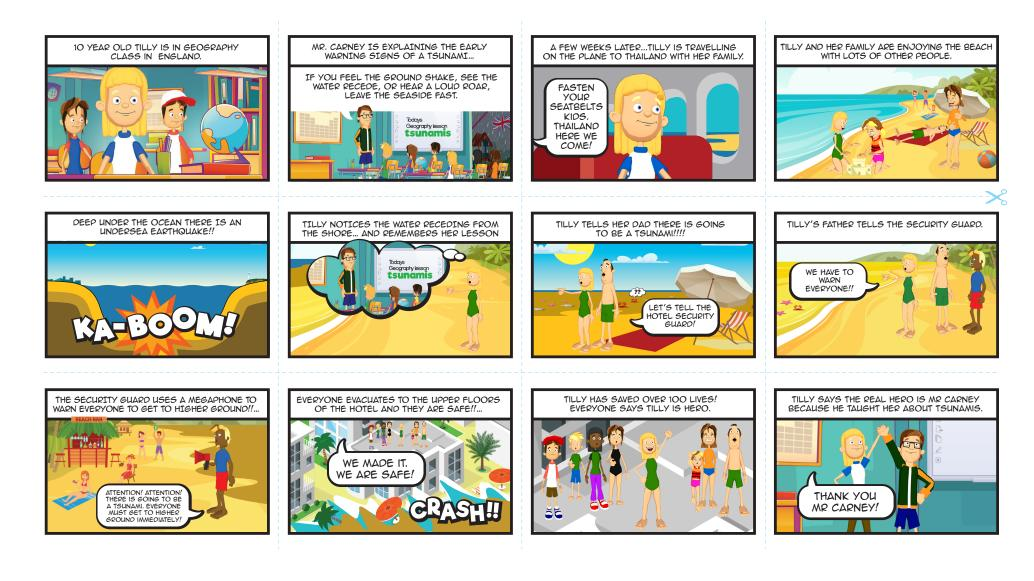
# **ANGEL OF THE BEACH**







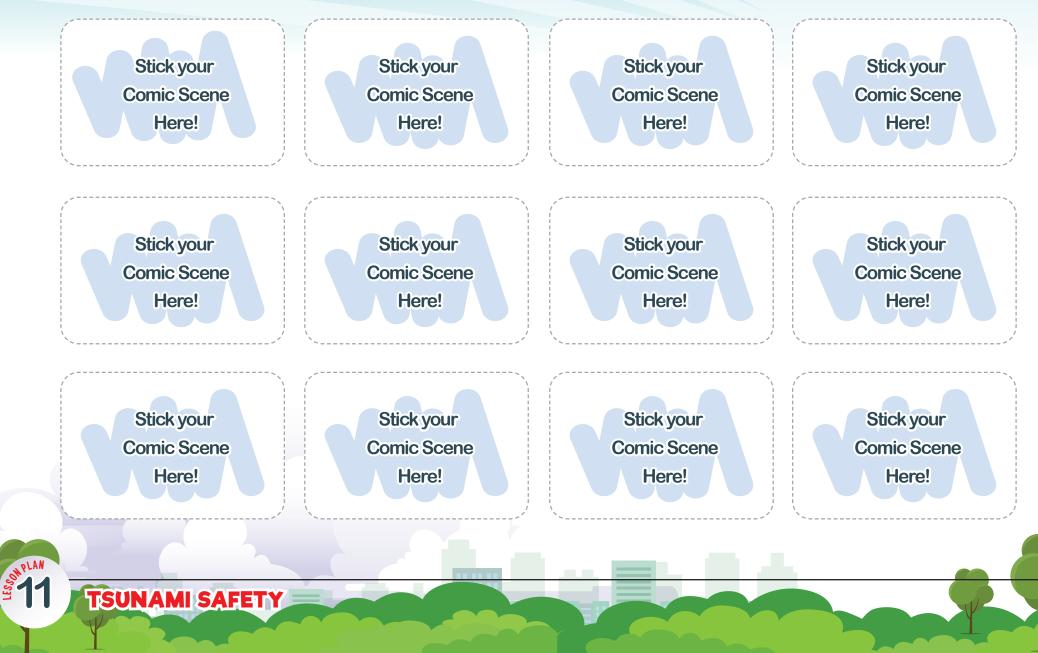
# TILLY SMITH SAVES THE DAY






# **COMIC STRIP PUZZLE**





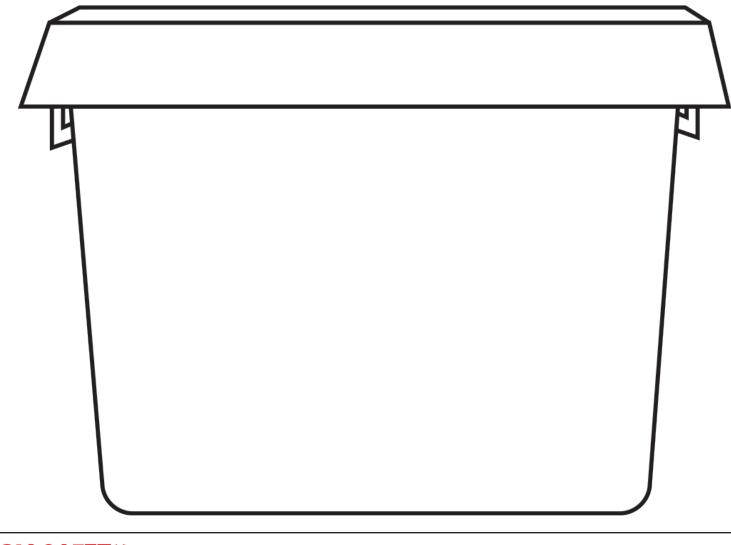
# KATE AND PETE'S EMERGENCY KIT





# **EMERGENCY KIT WORKSHEET**

Draw the items you would include in your families Emergency Kit at home.





# **STORMWATER DRAIN - INLET**





# **STORMWATER DRAIN - OUTLET**





## FLOODED RECREATIONAL AREAS: PLAYGROUND



Image: ABC news https://www.abc.net.au/news/2022-02-28/gold-coast-flood-emergency/100866796




# FLOODED RECREATIONAL AREAS: FOOTBALL OVAL



Image: ABC news https://www.abc.net.au/news/2016-01-20/wa-town-of-gnowangerup-flooded/7102944



# CHILDREN PLAYING, RIDING BIKES AND SWIMMING IN FLOODWATER





# FLOODWATER IS DANGEROUS WORKSHEET

# Draw in the dangers that lurk in floodwater.





# **CAR STOPPED ON THE BRIDGE**





# **FLOOD WARNINGS MAP**

S

**FLOOD SAFETY** 



# **Emergency Warning**

The SES is directing people in the Three Palms area to EVACUATE BEFORE 4pm due to dangerous flooding. You should evacuate to stay with family, friends, or other accommodation in areas unaffected by flooding.



YOU NEED TO TAKE ACTION IMMEDIATELY TO **PROTECT YOURSELF AND YOUR FAMILY.** 

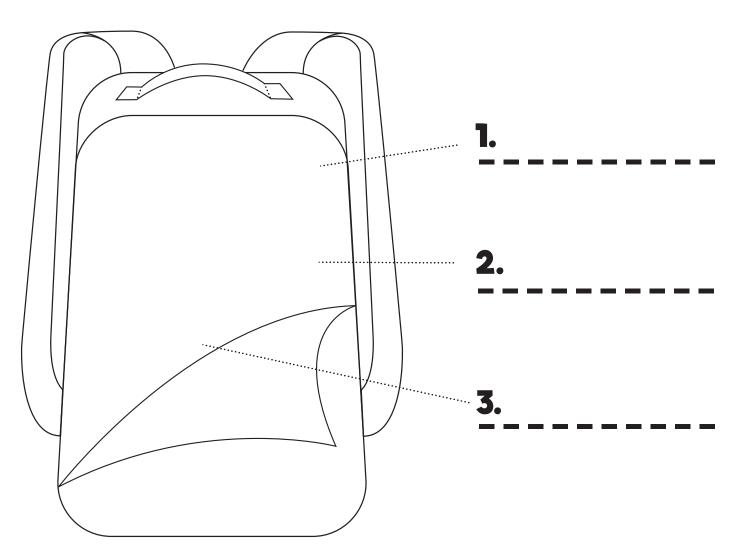


The SES advises people in Newberry Estate NOT to enter floodwater due to current widespread moderate flooding: You should monitor the situation as it is


**ACTION STATEMENTS** 

YOU NEED TO START TAKING ACTION NOW **TO PROTECT YOURSELF AND YOUR FAMILY.** 

# WHAT WOULD YOU TAKE IF YOU HAD TO EVACUATE? WORKSHEET Draw and label three items if you had to evacuate.







## **Pickup Cards**



### **Pickup Cards**



#### **Pickup Cards**



